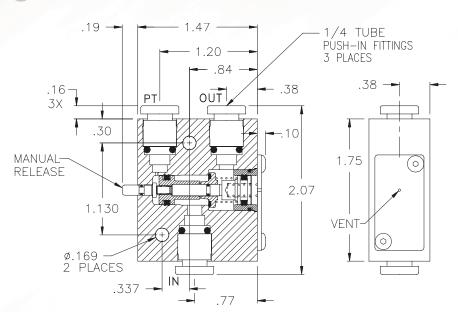

## 1/4 Tube Pilot-Operated Check Valve

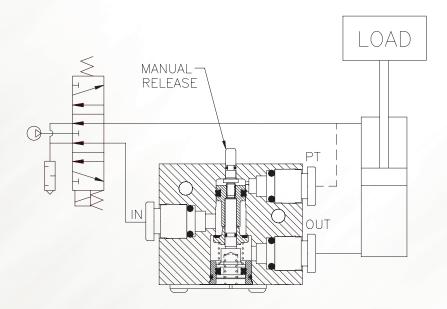
Patents Pending





- New Smaller Size
- Push-on Connectors
- Manual Release
- .000113 cc/min Leak Rate

## PT PT-



## **Basic Operation:**

Lock your pneumatic device in position when a pressure drop or total loss of pressure occurs. Manual release for exhausting trapped air before maintaining the system (OSHA Requirement).

## **Operating Data:**

Max. Pressure: 120 psi

Min. Pilot Pressure: 30 psi @ 80 psi
Leak Rate: .000113 cc/min
Temp. Range: 30 - 150 F
Cycle Rate: 1 cyc./sec. max.
Flow Capacity (Cv): .50 max. (or I.D. tube)

Cracking Pressure: 2-3 psi

Service: Properly filtered dry air or

lubricated air.

Model No.	1/4 Tube
Manual Release	A4TM0M

